

APCO FFF FULL FLOW FOOT VALVES

Design & Construction

APCO FFF Full Flow Foot Valve is a type of check valve designed for submerged water or clean fluids service and typically installed at the bottom of a suction line and inside a wet well. It is an inexpensive way to maintain prime on a single centrifugal pump.

They are available with Ductile Iron, Carbon Steel or 316 Stainless Steel bodies with ASME 125/150 end connections in sizes 3-24" (80-600mm).

Since the valve is continuously submerged, it is not readily accessible for inspection or repair. For this reason, the valve is constructed with high quality long-wearing materials. It has a heavy cast body, rugged stainless steel internals and drop tight resilient seating to ensure no loss of suction. The strainer cap is constructed from heavy stainless steel and securely bolted to the valve body.

Full Flow Area

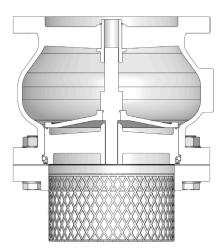
The APCO FFF Full Flow Foot Valve provides full flow area to ensure minimum head loss. The flow area through the body is 10% greater than the equivalent pipe size.

Plug Guided at Both Ends

The plug is center guided at both ends by the shaft. The stainless steel bushing and shaft protect against electrolytic action and provide long valve service life.

Ease of Maintenance

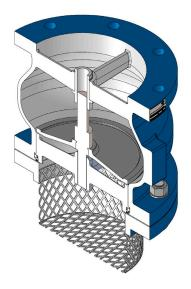
If maintenance is ever required, the seat and plug are hand replaceable in the field. The bushing is held in place by the retaining ring so that it can be easily removed if required.



BULLETIN 1400-A

MARCH 2023

FULL FLOW FOOT VALVES (FFF)

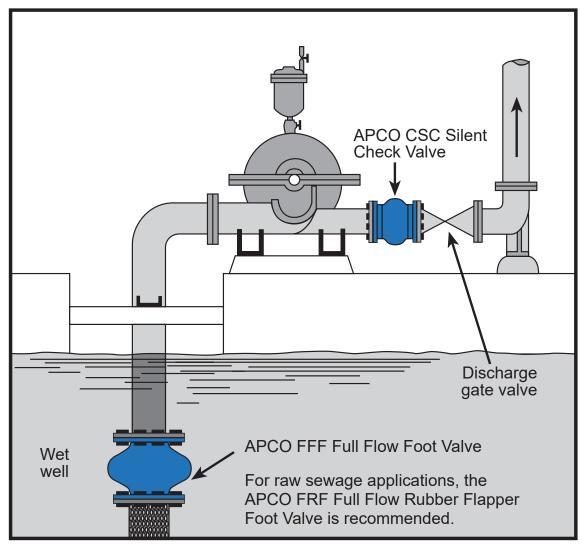


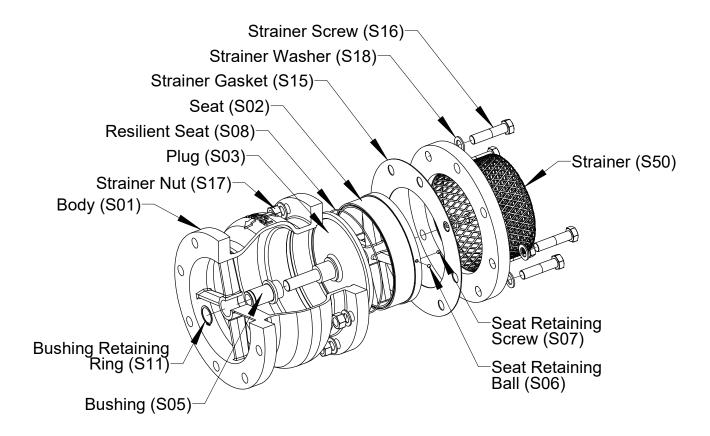
How it Works

The foot valve is installed in the vertical position with the direction of flow upward. In this position, the valve is normally closed. Prior to initial start up of the centrifugal pump, it is recommended to manually fill the suction line with water. This eliminates the risk of damage to the centrifugal pump from running dry.

Once the suction line is filled, the foot valve takes over and opens while the centrifugal pump is running and closes when the pump stops running to maintain a primed flooded suction pump.

Typical Foot Valve Installation





Materials of Construction

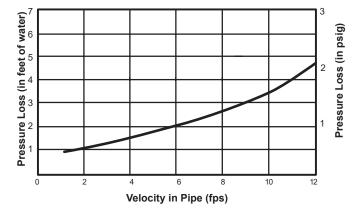
ltem	Description	Material		
		Ductile Iron, ASTM A536		
S01	Body	Carbon Steel, ASTM A216		
		316 Stainless Steel, ASTM A743, A351		
S02	Seat	316 Stainless Steel, ASTM A743, A351		
S03	Plug	316 Stainless Steel, ASTM A743, A351		
S05	Bushing	316 Stainless Steel, ASTM, A213		
S06	Seat Retaining Ball	440 Stainless Steel		
007	Seat Retaining Screw	18-8 Stainless Steel		
S07		316 Stainless Steel		
	Resilient Seat	Acrylonitrile-Butadiene		
S08		Terpolymer of Ethylene Propylene & A Diene		
		Fluoro Rubber		
S11	Bushing Retaining Ring	316 Stainless Steel ASTM A240		
311		15-7PH Stainless Steel, ASTM A693		
S15	Strainer Gasket	Cellulose Cork Fiber Non-Asbestos Gasket Material		
S16	Strainer Screw	Carbon Steel, Zinc-Plated		
510		316 Stainless Steel		
S17	Strainer Nut	Carbon Steel, Zinc-Plated		
51/		316 Stainless Steel		
S18	Strainer Washer	Carbon Steel, Zinc-Plated		
310		316 Stainless Steel		
S50	Strainer	316 Stainless Steel, ASTM A240		

Valve Selection

Pressure Ratings (at ambient temperature)

Body Material	Pressure	
Ductile Iron	250 psi (1720 kPa)	
Carbon Steel	285 psi (1960 kPa)	
316 Stainless Steel	275 psi (1900 kPa)	

Typical Friction Loss Chart



Valve Weights

Valve Size	Weight
<u>3"</u>	<u>38</u>
80mm	17
<u>4"</u>	<u>51</u>
100mm	23
<u>6"</u>	<u>95</u>
150mm	43
<u>8"</u>	<u>146</u>
200mm	66
<u>10"</u>	<u>218</u>
250mm	99
<u>12"</u>	<u>335</u>
300mm	152
<u>14"</u>	<u>450</u>
350mm	204
<u>16"</u>	<u>570</u>
400mm	259
<u>18"</u>	700
450mm	318
<u>20"</u>	<u>845</u>
500mm	383
<u>24"</u>	<u>1595</u>
600mm	723

<u>Pounds</u> Kilograms

Ordering

To order, simply complete the valve order code from information shown. An ordering example is shown for your reference.

Valve Size Sive valve size code as follows: 3 3" 4 4" 100mm 16 6 6" 150mm 18 18 18"
Sive valve size code as follows: 3 = 3" 80mm 14 = 14" 350mm 4 = 4" 100mm 16 = 16" 400mm
4 = 4" 100mm 16 = 16" 400mm
$\begin{array}{cccccccccccccccccccccccccccccccccccc$

Trim	Combination						
Plug	& Seat Material						
Give	plug	& seat material code as follows:					
S2	=	316 Stainless Steel					

Seat Seal Material Give plug & seat material code as follows:

- NBR = Acrylonitrile-Butadiene -70 to 250° F (-57 to 121° C) EPDM =
- Terpolymer of Ethylene Propylene & A Diene -20 to 300° F (-29 to 150° C) Fluoro Rubber-20 to 450° F (-29 to 232° C) FKM =

- Strainer Material Give strainer material as follows:
- 316 Stainless Steel S2 =

Options Give opt

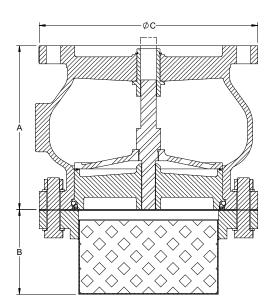
Coatings (contact DeZURIK) =

Ordering Example:

FFF,12,1400A,F1,DI,S2-NBR-S2*

Dimensions

Valve Size	A	В	С
<u>3"</u>	<u>6.00</u>	<u>4.88</u>	<u>7.5</u>
80mm	152	124	191
<u>4"</u>	<u>7.25</u>	<u>5.06</u>	<u>9.00</u>
100mm	184	129	229
<u>6"</u>	<u>9.00</u>	<u>5.13</u>	<u>11.00</u>
150mm	229	130	279
<u>8"</u>	<u>10.13</u>	<u>5.25</u>	<u>13.50</u>
200mm	257	133	343
<u>10"</u>	<u>12.00</u>	<u>5.31</u>	<u>16.00</u>
250mm	305	135	406
<u>12"</u>	<u>14.38</u>	<u>5.38</u>	<u>19.00</u>
300mm	365	137	483
<u>14"</u>	<u>15.75</u>	<u>5.50</u>	<u>21.00</u>
350mm	400	140	533
<u>16"</u>	<u>17.63</u>	<u>5.56</u>	<u>23.50</u>
400mm	448	141	597
<u>18"</u>	<u>18.75</u>	<u>5.69</u>	<u>25.00</u>
450mm	476	144	635
<u>20"</u>	<u>20.63</u>	<u>5.75</u>	<u>27.50</u>
500mm	524	146	699
<u>24"</u>	<u>24.00</u>	<u>7.06</u>	<u>32.00</u>
600mm	610	179	813



Inch

Millimeter

Sales and Service

For information about our worldwide locations, approvals, certifications and local representative: Web Site: <u>DeZURIK.com</u> E-Mail: <u>info@DeZURIK.com</u>



250 Riverside Ave. N. Sartell, Minnesota 56377 • Phone: 320-259-2000 • Fax: 320-259-2227

DeZURIK, Inc. reserves the right to incorporate our latest design and material changes without notice or obligation. Design features, materials of construction and dimensional data, as described in this bulletin, are provided for your information only and should not be relied upon unless confirmed in writing by DeZURIK, Inc. Certified drawings are available upon request.